

1. GUIDELINES

- No **FIGHTING** over costumes or materials.
- Take only what you absolutely LOVE, not just everything you want.
- You must WEAR THE COSTUME that you intend to keep, no layering please, and rock your fabulousness on the runway!
- Visitors with **DONATIONS** get to skip the line!
- You are **RESPONSIBLE** for your own personal items.
- No MOOP please Help us keep the KOSTUME TENT and KRAFTING DOME clean!!
- We are here to TRANSFORM you to get you what you NEED not necessarily what you WANT.
- Place all the items that you took but decided not to keep back on the racks and all empty hangers on the "empty hangers" rack.



2. SHIFT SCHEDULE

- Kostume & Krafting are operational time: 12:00 pm 5:00 pm, Monday to Friday.
- We cut the line at 4:30 pm, but then we have to admit everyone who's still in line so we may not close at 5:00 pm.
- Volunteer shifts are:

11:30 am - 1:30 pm

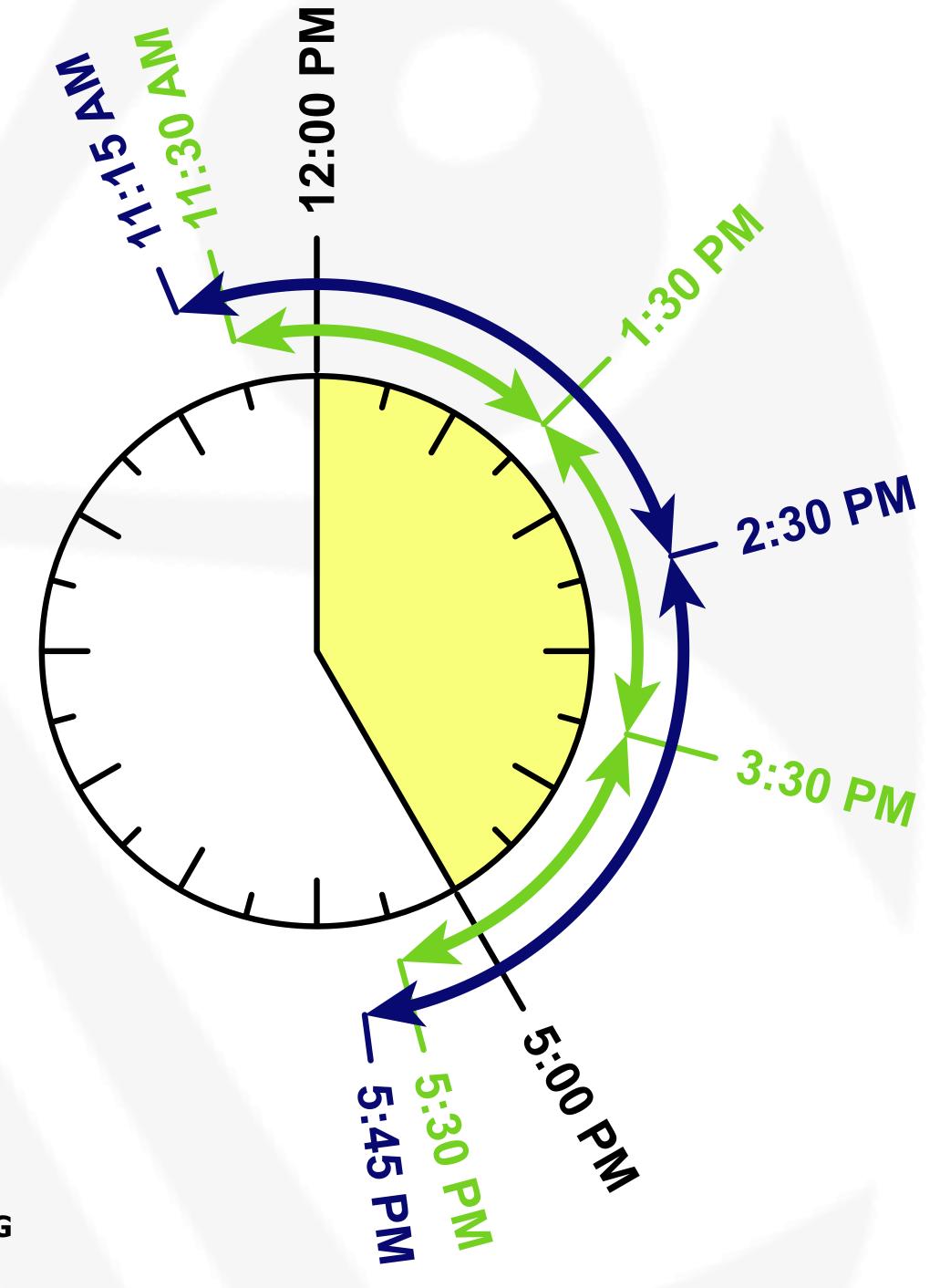
1:30 pm - 3:30 pm

3:30 pm - 5:30 pm

Shift Lead shifts are:

11:15 am - 2:45 pm

2:30 pm - 6:00 pm





3. PROGRAM

Horny Monday

Horns, Headgear, Headbands, Sunglasses, Goggles

Tutu Tuesday

Tutu's and Harnesses

White Wednesday

Weddings: Tulle, flowers, ribbons Pasties & Bra decorating, Cock socks

Tie it On! Thursday

Slice & Tie T-shirts, Tie-on Bra tops Loin cloth Tie-ons


Fuck It Friday

Bootie Shorts, Go Crazy Creative.


Bike decoration Every day Outside
















KOSTUMES & KRAFTING
GUIDELINES





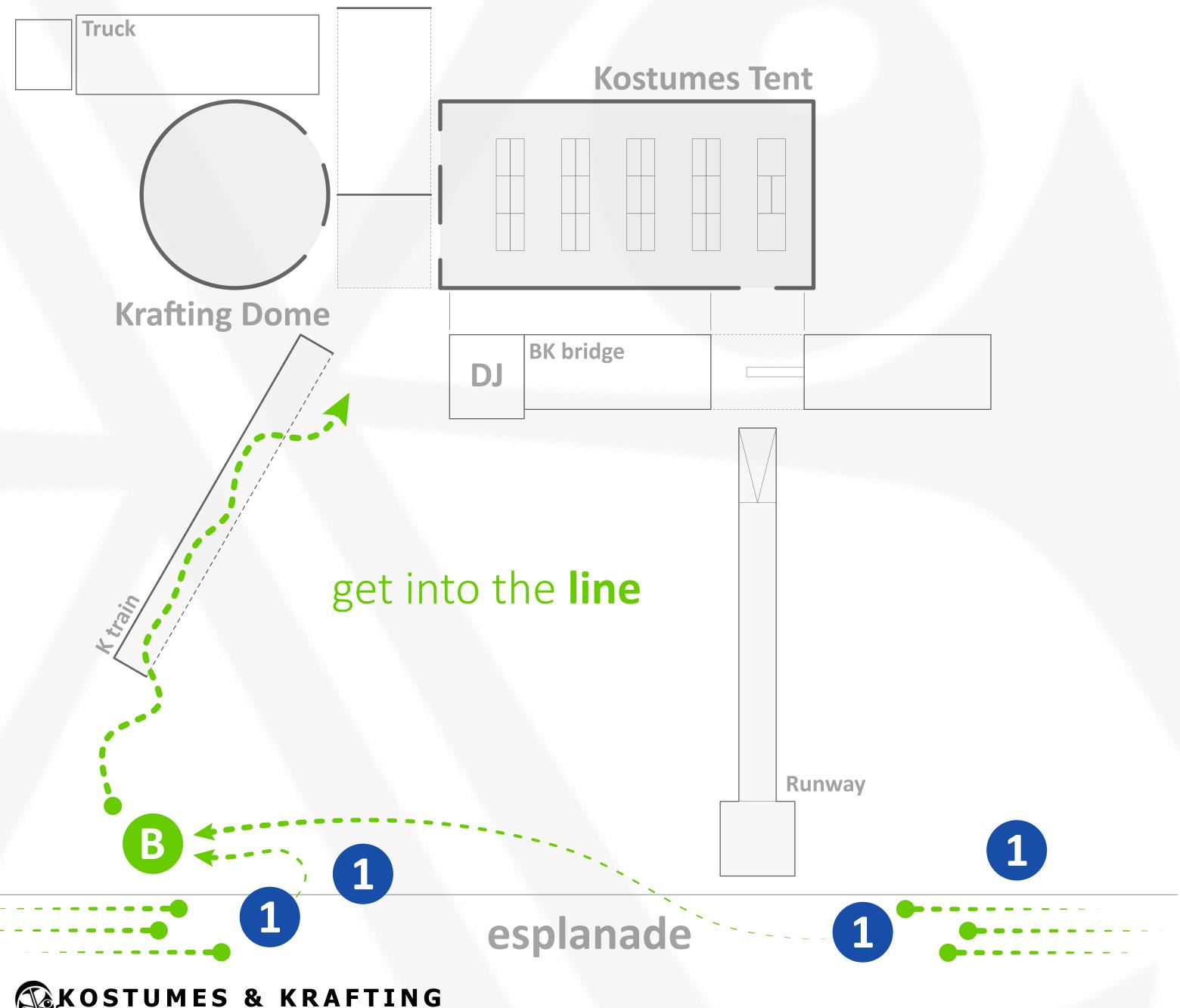






• 1. Wranglers

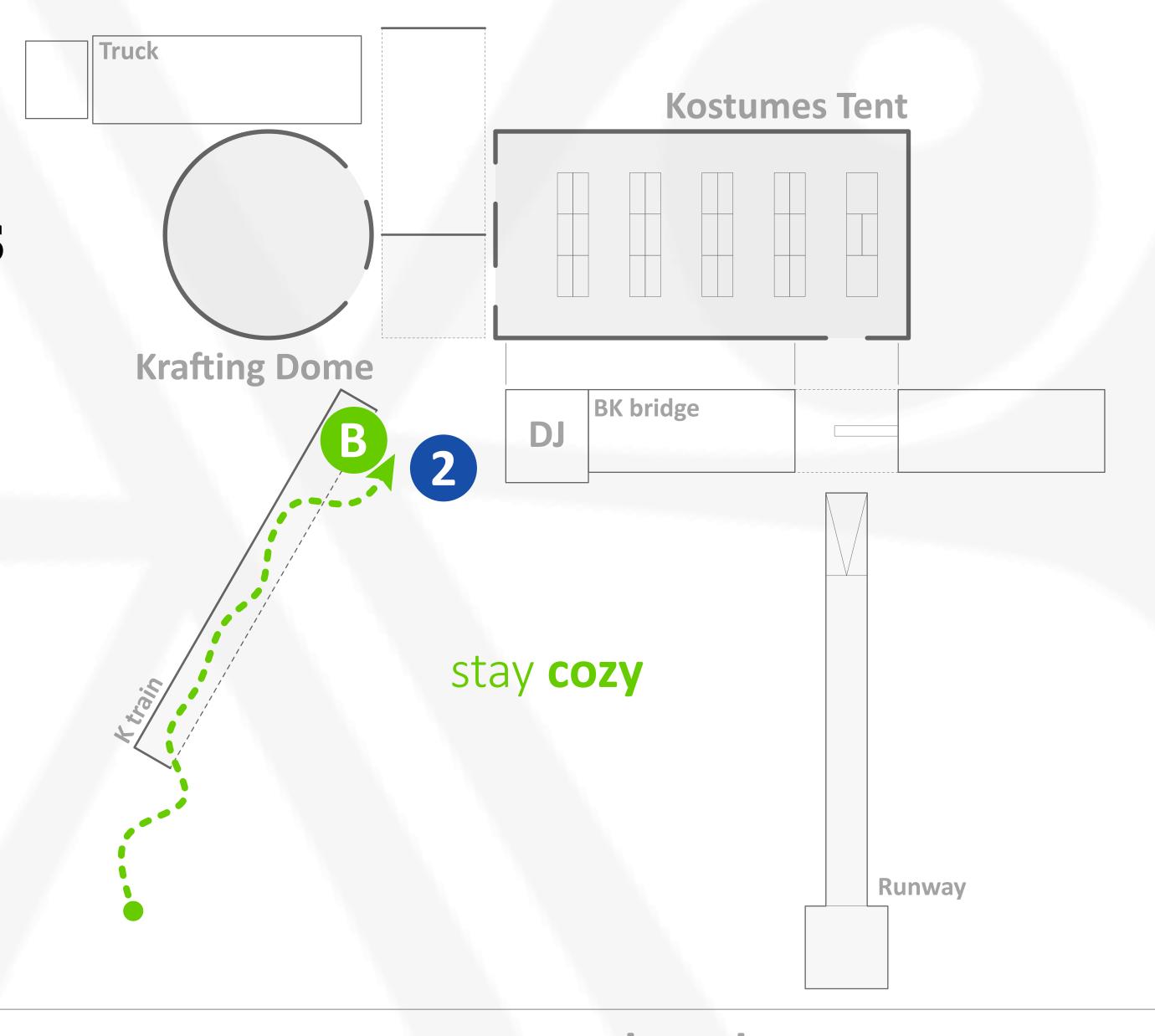
- 2 to 4 People.
- Engage Burners and invite them to the KK experience.
- Gift small items & KK tattoo's if the line gets too long, Walk around with water spray bottles.
- Usher anyone with children, special needs, or people with donations to the front of the line.





• 2. Line Keeper

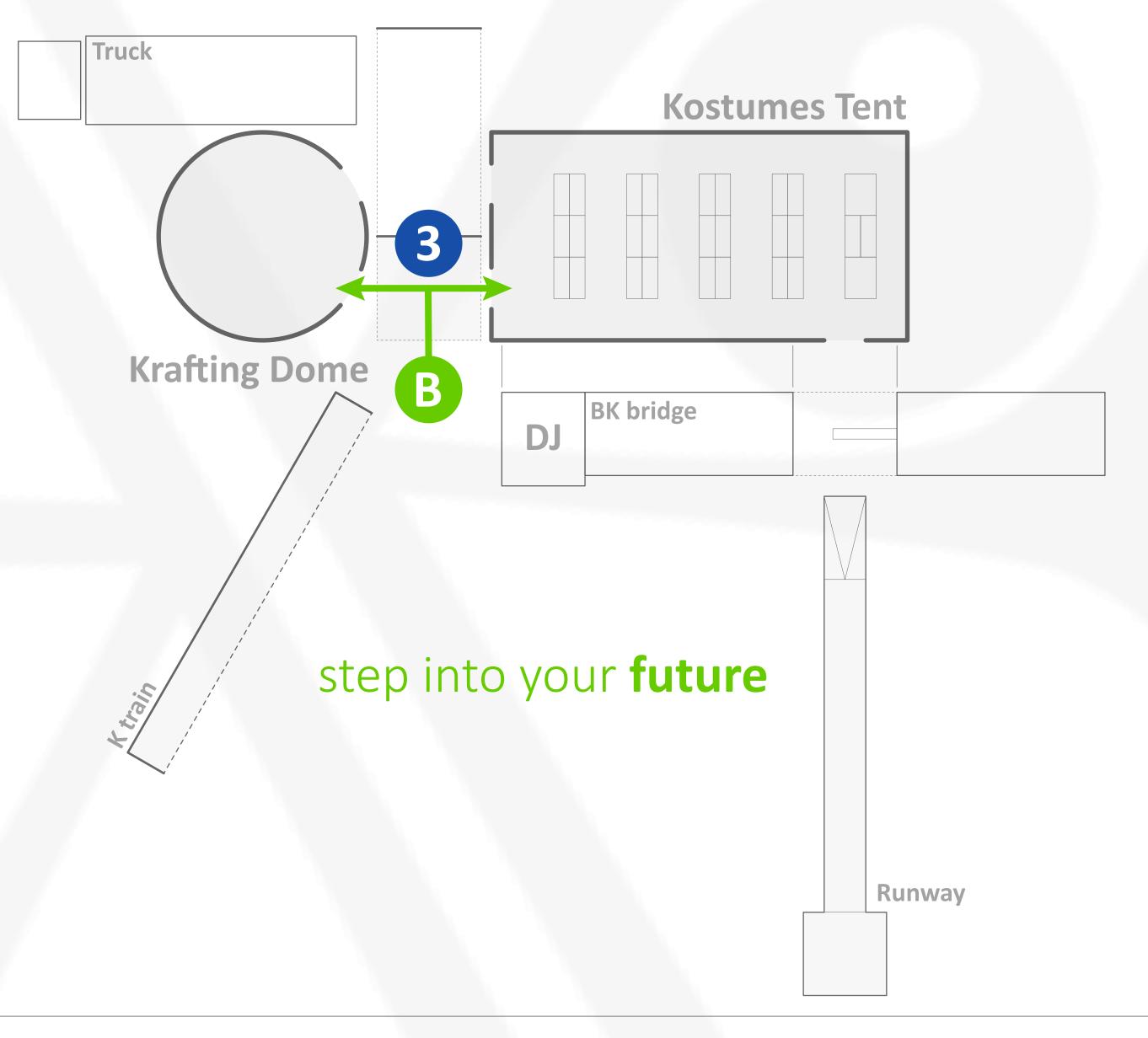
- 1 person.
- Manage the line make sure that Burners on line are HAPPY and are having a good time.
- Work with the Greeter to allow Burners to enter.
- Gift small items & KK tattoo's if the line gets too long, Walk around with water spray bottles.
- Usher anyone with children, special needs, or people with donations to the front of the line.





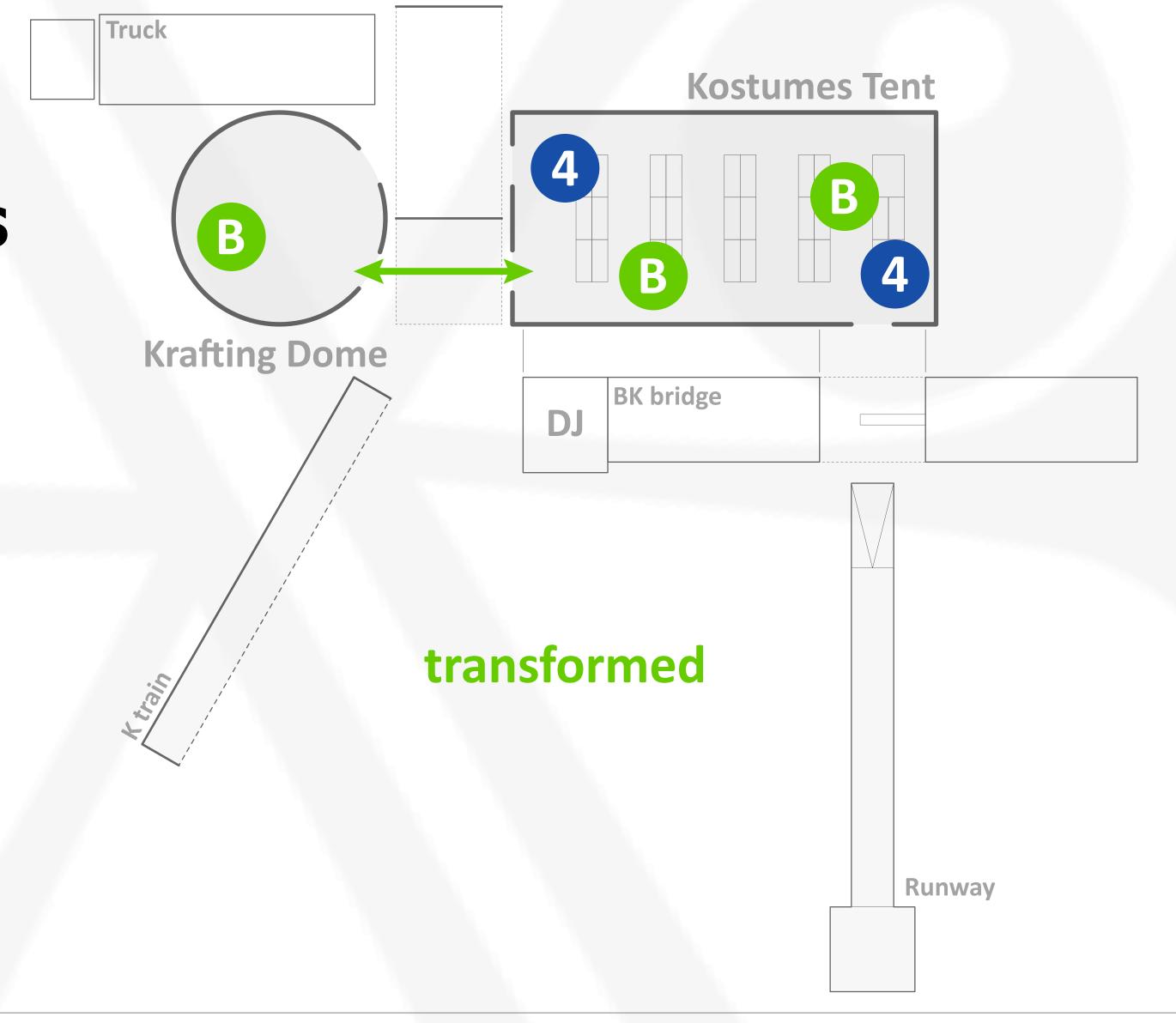
• 3. Greeter

- 1 person.
- Positioned right outside of the entrance.
- Responsible for managing people flow.
- Keeps the Shift Lead abreast of how the line is looking outside.
- Pulls 5-6 people from the front of the line and for a huddle and goes over the tent rules with them then just generally keeps them entertained.
- Lets in the 5-6 people at a time then pulls forward the next group for a huddle.





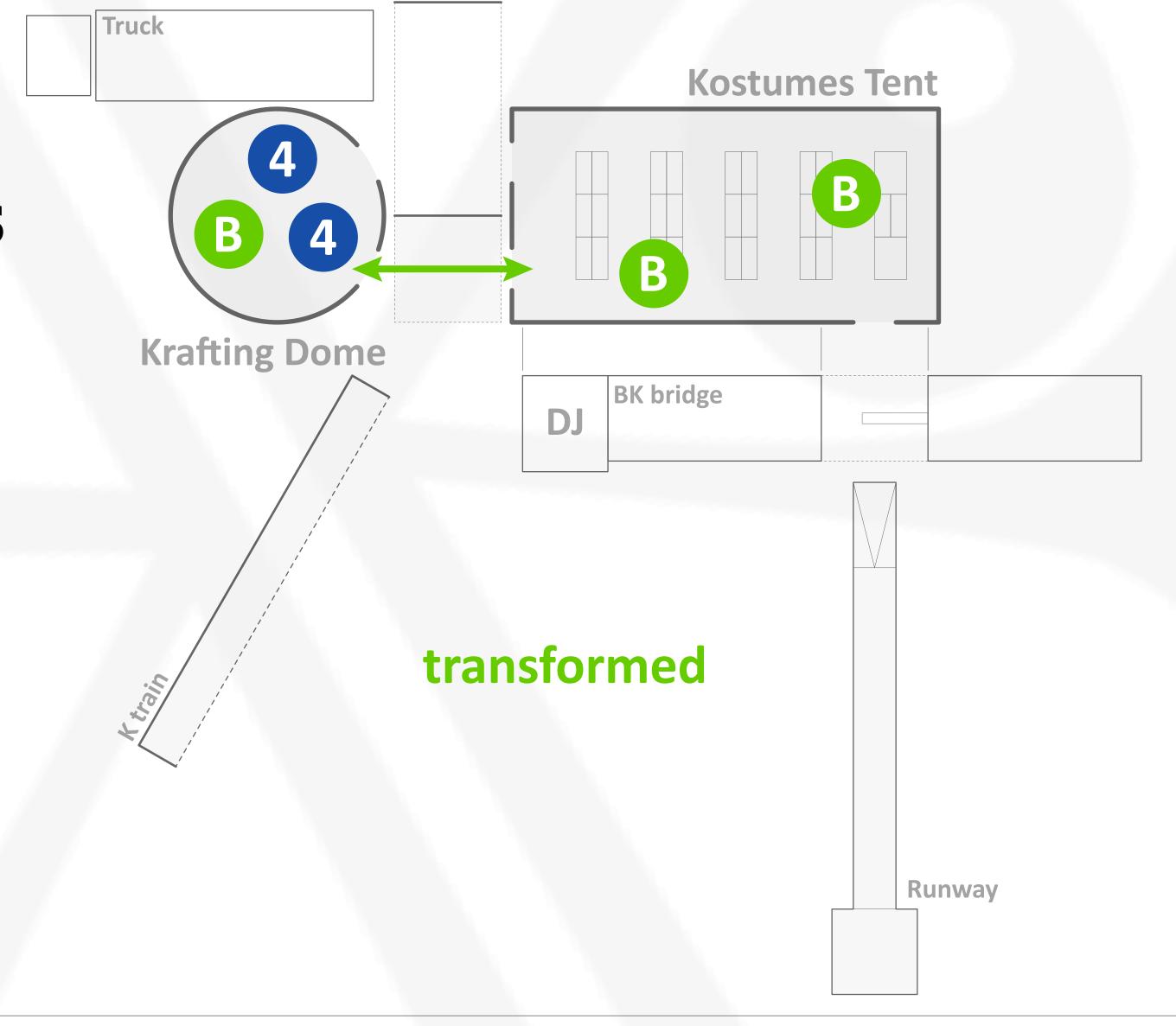
- 4. Attendants | Kostumes
 - 2 People.
 - CONSTANT MOOP PATROL!!
 - Place all **EMPTY HANGERS** on the designated rack or give to the inventory managers
 - Tell people **HOW GREAT THEY LOOK** and provide personal shopping experiences
 - Help people **FIT INTO COSTUMES**, help out with safety pins, etc
 - Give special attention to **CHILDREN** to make sure they get what they want and they're in and out of the tent quickly.
 - We have a rack dedicated to LARGE sizes.
 - Keep **FLOW** of Burners moving.





• 4. Attendants | Krafting

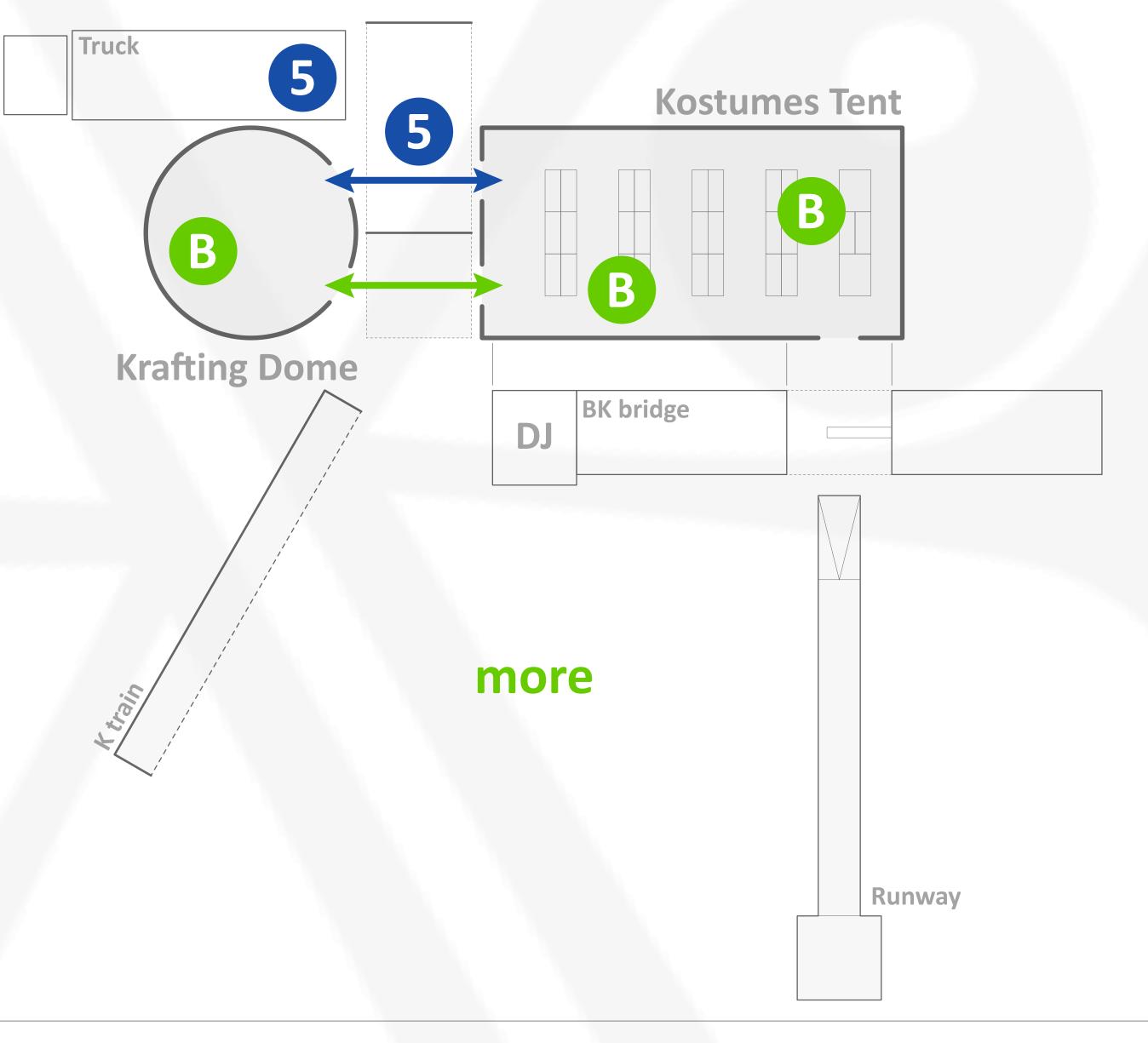
- 2 People.
- **SAFETY FIRST!!** Scissors, hot glue guns, safety pins.
- MOOP!! Watch for small scraps, put into trash, keep things organized, help people find things.
- Introduce & Demonstrate KRAFTING ACTIVITY Direct Burners to materials.
- INITIATE ACTIVITY if hesitant; assist if necessary.
- **PRAISE** Burner's efforts "how original, unique, colorful, creative.
- NO FIGHTING over supplies.
- Keep **FLOW** of Burners moving.
- Guide Krafters to RUNWAY when ready.





• 5. Inventory Managers

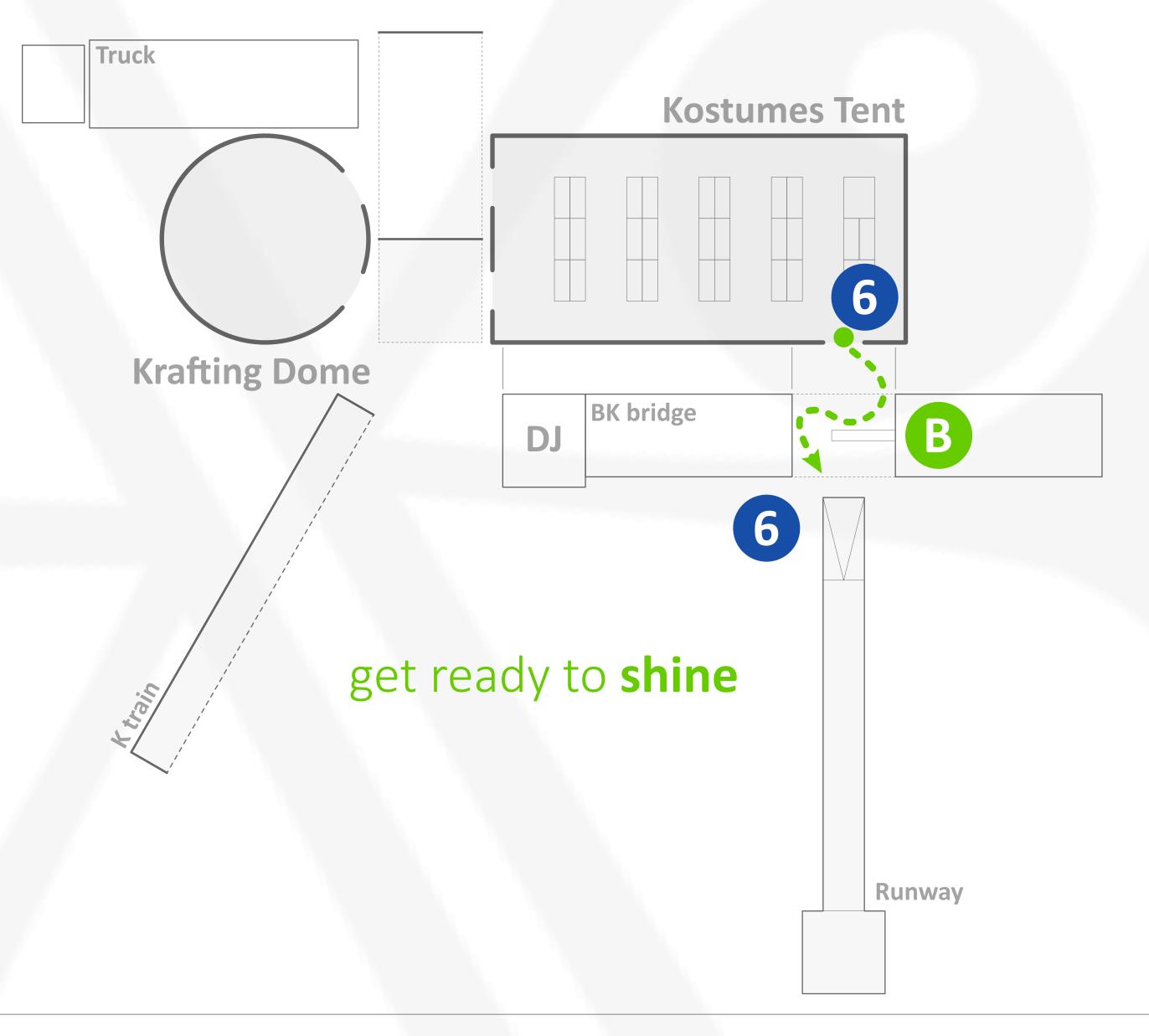
- 2 People.
- Dedicated to restocking the inventory, handing up new items from boxes.
- As new boxes come out on the floor tell people that these are for restocking and they should not rummage through it.





• 6. Runway Greeter

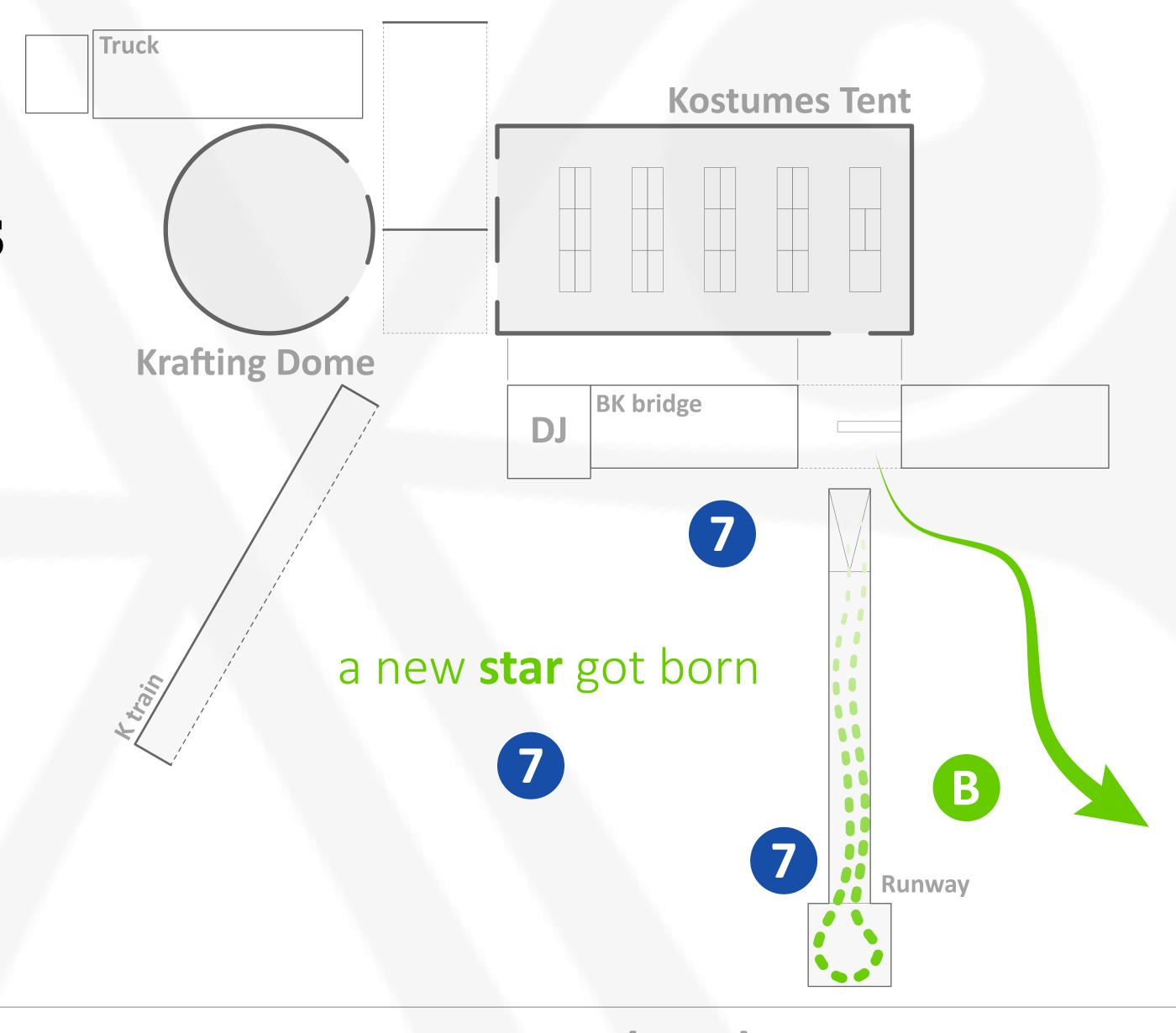
- 2 People.
- Stands by the exit and makes sure people are wearing the costume they want to keep and did not layer too many multiple items.
- Reminds visitors not to forget any of their things.
- Tells people how awesome they look before they walk the runway.
- Communicates with the MC to help them announce the models.





• 7. MC

- 3 People.
- Welcome everyone to our Camp
- Explain our mission of costume transformation
- Yes, these costumes are a gift to you!
- Positive feedback about the folks coming down the runway
- Fun & Lively Banter between co-hosts





5. VOLUNTEERS RESPONSIBILITIES

- Make sure you start by signing your ATTENDANCE with your SHIFT LEAD.
- Show us 10 minutes early so that you have time to **UNDERSTAND** your assigned Roles. the earlier you get the more chance for you to make a choice.
- Assigned Roles are FLEXIBLE and can be changes, Shift lead might ask you to SWITCH or FILL a missing role as needed.
- If you can't make it to the shift for any reason, it's your **RESPONSIBILITY** to find your **REPLACEMENT**. Swap your shift with your friend but make sure he will show up.
- Say generally positive things like "everyone looks great" etc.
- Ask for the KK SASHES and keep it on all the time, then GIVE IT to the next Volunteer when you done.
- The tent and the dome should be organized and stocked when it opens and when it closes, do not leave extra work for the next morning shift.
- Maintain an atmosphere of FUN and CREATIVITY.
- Make sure you recognized your **SHIFT LEAD** (Printed on the shift board), ask for help and advice when you need.



